

18" mel.o iii™ spec sheet 90cri

driver housing / power head

extruded aluminum with silver anodized or black anodized finish, acts as heat sink as well. also available in painted finishes listed below.

parabolic Satinice optimum light difussion acrylic with .125" matte white acrylic convex diffuser and .187" pattern 12 prismatic clear acrylic concave dome.

bottom lens (optional)

P95 frosted acrylic bottom lens solvent welded to bottom of parabolic diffuser.

COB array in 2700K, 3000K, 3500K, or 4000K. (call factory for 5000K) (90+ cri standard). under normal operating conditions, the LEDs employed are rated for >50,000 hrs L70 (6.8K) per IES TM-21 from LM-80 test data.

integral, programmable, UL class P, class 2, universal input (120-277v), constant current, 0-10v dimming, 1% minimum dimming level, PF >.9, THD <20%, protections include open and short circuit, overload and over temperature.

5" dia. spun steel canopy in satin white with single or dual stainless steel cables and field adjustable grippers that allow for exact AFF mounting heights.

premium mountings

colored cloth cord (optional)

extruded aluminum canopy painted to match fixture. ultrathin vertical stainless steel cable and field adjustable gripper that allow for exact AFF mounting heights. cloth-covered power cord color options listed below. cord requires special stripping tool (link).

power over cable (optional)

extruded aluminum canopy painted to match fixture. Class 2 LED powered suspension system that suspends and powers the fixture with thin stainless steel copper-core conductive cables, providing a clean look without the need for a separate power cord. powered suspension requires cable cutter (link) specifically designed to cut stainless steel aircraft cable from 1/32" to 1/8".

recommend use of inverter (by other). optional WREM: wired for remote EM battery (by other). if using WHPC, SBPC or BKPC cords, 2nd power cord required.




catalog number

					,		
size	concave	CCT	lumens	anodized	power cord	op	otions
P8718	dome	27 2700K	FX 1535 lm	finishes AN silver anodized	WHPC white power cord and canopy	3FT	36" cable
18"dia X 17"ht	P prismatic	30 3000K	LO 2165 lm	ANB anodized black	BKPC black power cord	6FT	72" cable
See p.2 for info on P8727		35 3500K	HI 2980 lm	painted finish	and canopy	12FT	144" cable* *not available with premium power cords
		40 4000K		BS brass	SBPC silver braid power cord and white canopy	BL	frosted acrylic
		40 4000K	HX 3790 lm	BU blue	premium	BL	bottom lens
			*custom lumens consult factory	BZ bronze CP champagne	(driver canopy required) (not available w/ 12ft option)	VHS	2-point vertical hanging system
			consult factory	GM gun metal	BUPC blue cloth cord	WREM	wired for remote EM battery pack
				MB military blue MW matte white	ORPC orange cloth cord		(by other) (see note above)
				OR orange	PLPC purple cloth cord	ELD	EldoLED**
				RD red	RDPC red cloth cord WGPC white & gray dot	LUT	Lutron** **consult factory
				SS satin silver TG textured gray	cloth cord		,
				YO yellow	POC power over cable		нѕ
				premium finish RAL specify RAL#			
				TO LE opposity to tem			/ /









27" mel.o iii™ spec sheet 90cri

driver housing / power head

extruded aluminum with silver anodized or black anodized finish, acts as heat sink as well. also available in painted finishes listed below.

parabolic Satinice optimum light difussion acrylic with .125" matte white acrylic convex diffuser and .187" pattern 12 prismatic clear acrylic concave dome.

bottom lens (optional)

P95 frosted acrylic bottom lens solvent welded to bottom of parabolic diffuser.

COB array in 2700K, 3000K, 3500K, or 4000K. (call factory for 5000K) (90+ cri standard). under normal operating conditions, the LEDs employed are rated for >50,000 hrs L70 (6.8K) per IES TM-21 from LM-80 test data.

integral, programmable, UL class P, class 2, universal input (120-277v), constant current, 0-10v dimming, 1% minimum dimming level, PF >.9, THD <20%, protections include open and short circuit, overload and over temperature.

5" dia. spun steel canopy in satin white with single or dual stainless steel cables and field adjustable grippers that allow for exact AFF mounting heights.

premium mountings

colored cloth cord (optional)

extruded aluminum canopy painted to match fixture. ultrathin vertical stainless steel cable and field adjustable gripper that allow for exact AFF mounting heights. cloth-covered power cord color options listed below. cord requires special stripping tool (link).

power over cable (optional)

extruded aluminum canopy painted to match fixture. Class 2 LED powered suspension system that suspends and powers the fixture with thin stainless steel copper-core conductive cables, providing a clean look without the need for a separate power cord. powered suspension requires cable cutter (link) specifically designed to cut stainless steel aircraft cable from 1/32" to 1/8".

recommend use of inverter (by other). optional WREM: wired for remote EM battery (by other). if using WHPC, SBPC or BKPC cords, 2nd power cord required.




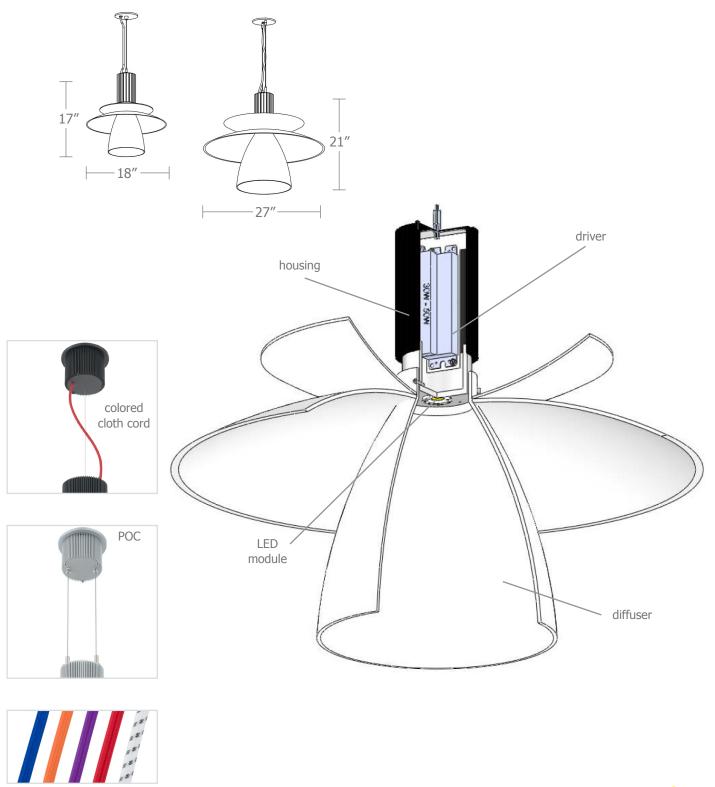
catalog number

size	concave	CCT	lumens	anodized	power cord	op	otions
P8727	dome	27 2700K	FX 1535 lm	finishes AN silver anodized	WHPC white power cord and canopy	3FT	36" cable
27"dia X 21"ht	P prismatic	30 3000K	LO 2165 lm	ANB anodized black	BKPC black power cord	6FT	72" cable
		35 3500K	HI 2980 lm	painted finish	and canopy SBPC silver braid power cord	12FT	144" cable* *not available with premium power cords
		40 4000K	HX 3790 lm	BS brass	and white canopy	BL	frosted acrylic
		40 4000K		BU blue BZ bronze	premium		bottom lens
			CL* xxxx Im *custom lumens consult factory	CP champagne	(driver canopy required) (not available w/ 12ft option)	VHS	2-point vertical hanging system
			·····,	GM gun metal	BUPC blue cloth cord	WREM	wired for remote EM battery pack
				MB military blue MW matte white	ORPC orange cloth cord		(by other) (see note above)
				OR orange	PLPC purple cloth cord	ELD	EldoLED**
				RD red	RDPC red cloth cord WGPC white & gray dot	LUT	Lutron** **consult factory
				SS satin silver TG textured gray	cloth cord		
				YO yellow	POC power over cable	V G	HS
				premium finish			
				RAL specify RAL#			









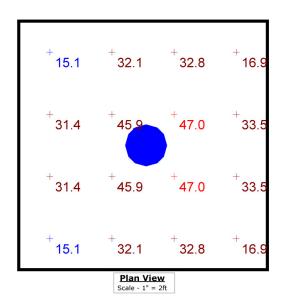


Typical Lighting Layout

	Schedule								
1	Symbol	QTY	Manufacturer	Catalog Number	Description	Lamp	Wattage		
	\bigcirc	1	Impact Architectural Lighting	P8727 40 HX	12" dia. pendant mel.o.ili luminaire w/ open bottom	4000k 90cri LED	38		

- 8' x 8' x 12'H space
- 80/50/20 reflectances
- bottom of fixture at 10' aff
- FC readings at 2.5' aff
- layout conducted using P8727 unit with HX lumen 90 CRI package providing 3790 delivered lumens

Statistics							
Description	Symbol	Avg	Max	Min	Max/Min	Avg/Min	
mel.o.iii	+	31.8 fc	47.0 fc	15.1 fc	3.1:1	2.1:1	





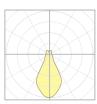
Calculation Table

The application of a Light Loss Factor is required to:

- match the lumen output for the power module specified
- incorporate the increased lumen output due to LED/Driver upgrades



17550 P3508-40LO-BL



17555 P3512-40HI

Cat No	Delivered Lumens*	Watts 120V / 277V	IES File	#	LLF to be applied	
P8718 FX	1535	14	17549	open	.74	
			17550	lensed**	.68	
P8718 LO	2165	20	17549	open	1.05	
			17550	lensed**	.96	
P8718 HI	2980	29	19342	open	.89	
			19343	lensed**	.80	
P8718 HX	3790	38	19342	open	1.14	
			19343	lensed**	1.02	
P8727 FX	1535	14	19352	open	.81	
			19341	lensed**	.41	
P8727 LO	2165	20	19352	open	1.15	
			19341	lensed**	.58	
P8727 HI	2980	29	17555	open	.93	
			19341	lensed**	.79	
P8727 HX	3790	38	17555	open	1.19	
			19341	lensed**	1.01	
		-			-	

^{*}delivered lumens based on 4000K, 90+ cri



^{**}includes optional bottom lens

Powder Coat Paint Finishes MW matte white SS satin silver TG textured gray CP champagne BZ bronze GM gun metal OR orange 2011 BU blue 5017 BS brass

YO yellow 1018

For accurate color verification, actual finish samples are available upon request.

Premium Finishes*



RD red 3020

RAL#



MB military blue

^{*}Available on select series. Consult product submittal for availability.